

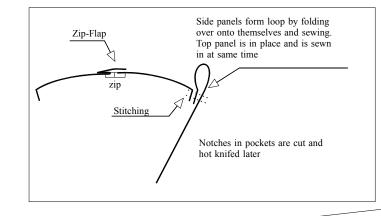
TECHNICAL SPECIFICATION SHEET

Beneteau 323 Classic Lazy Bag

Notes:

Cover: Forest Green Odysey

- 1. Top section folded over to accept a
- 11mm round batten
- 2. Top sewn to seam. See detail
- 3. Openings for line notched in as shown.
- 4. Front flap to fold inside bag while sailing and Velcro to the interior of bag.
- 5. Web loops and buckle at fore and aft
- ends for tensioning. ***these should be sewn on the inside of the bag
- 6. Back of batten 'pocket' sewn closed.
- 7. Front needs to have internal velcro closure to keep batten in place.
- 8. One half of the top with extra tabling width
- to provide for zipper 'flap'.
- 9. One Bullseye on each side of bag
- 10. 2 number 2 eyelets on both sides of rear of bag for tensioning purposes



Zipper half to both sides and sewn to front Fore/aft zipper to pull FORWARD from aft end.

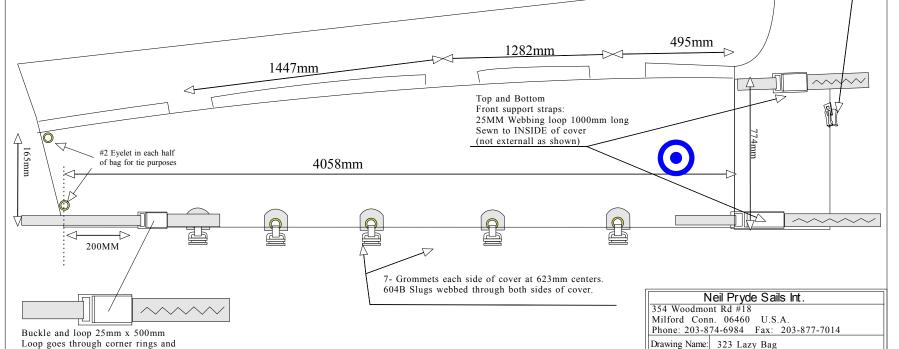


Scale: Not to Scale

Date: | Sept -03

Drawn by: Bob Pattison Rev: 000

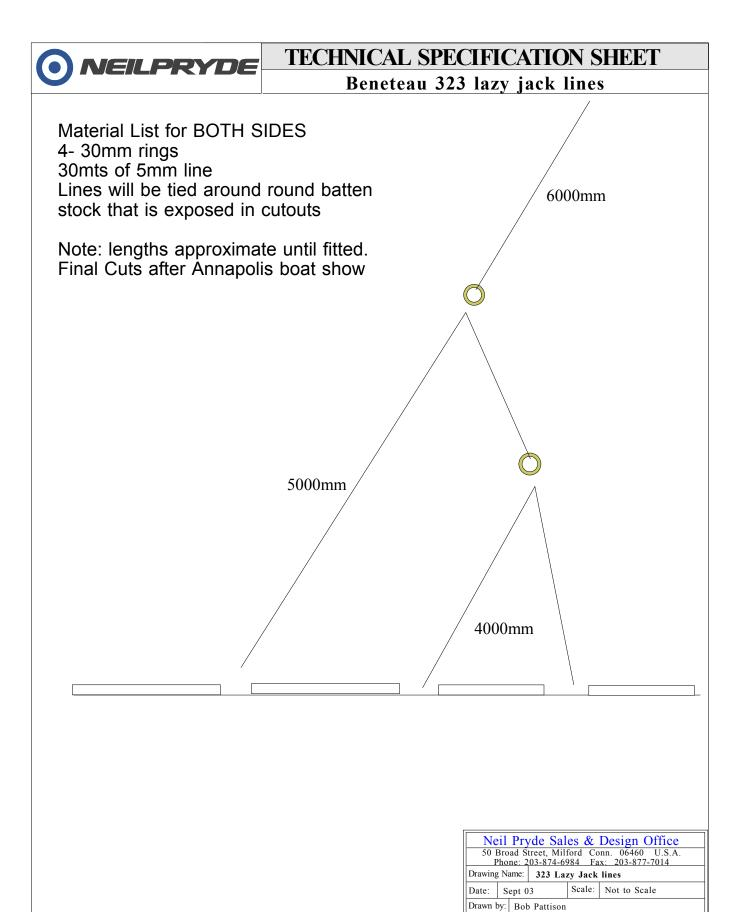
Copyright 20 0 3 Neil Pryde Sails



back to other side of bag

OF COVER BY 200MM

to allow for tensioning.
NOTE: BUCKLE TO BE SET INSIDE REAR



Revision #: 000

File Name:

393 Line